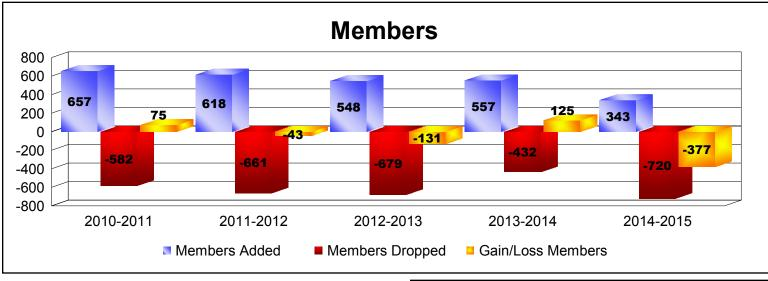
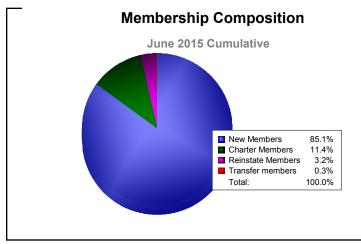
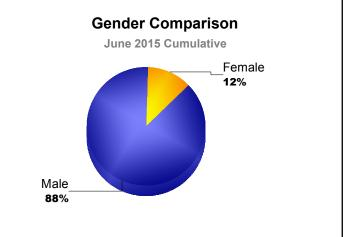
Year	New Clubs	Dropped Clubs	Gain/ Loss Clubs	New Members	Charter Members	Reinstate Members	Transfer Members	Total Member Added	Total Members Dropped	Gain/ Loss Members
2010-2011	3	-2	1	548	85	19	5	657	-582	75
2011-2012	4	-3	1	447	140	27	4	618	-661	-43
2012-2013	4	-3	1	406	96	42	4	548	-679	-131
2013-2014	4	-2	2	431	114	7	5	557	-432	125
2014-2015	1	-6	-5	292	39	11	1	343	-720	-377
Average	3	-3	0	425	95	21	4	545	-615	-70
4 2 0 -2 -4	3 -2		4		4		4	2	-6 -5	
-6	2010-2011		2011-2012 New Clubs		2012-2013 Dropped Clubs		2013-2014 Gain/Loss Clubs		2014-2015	







MBR0065